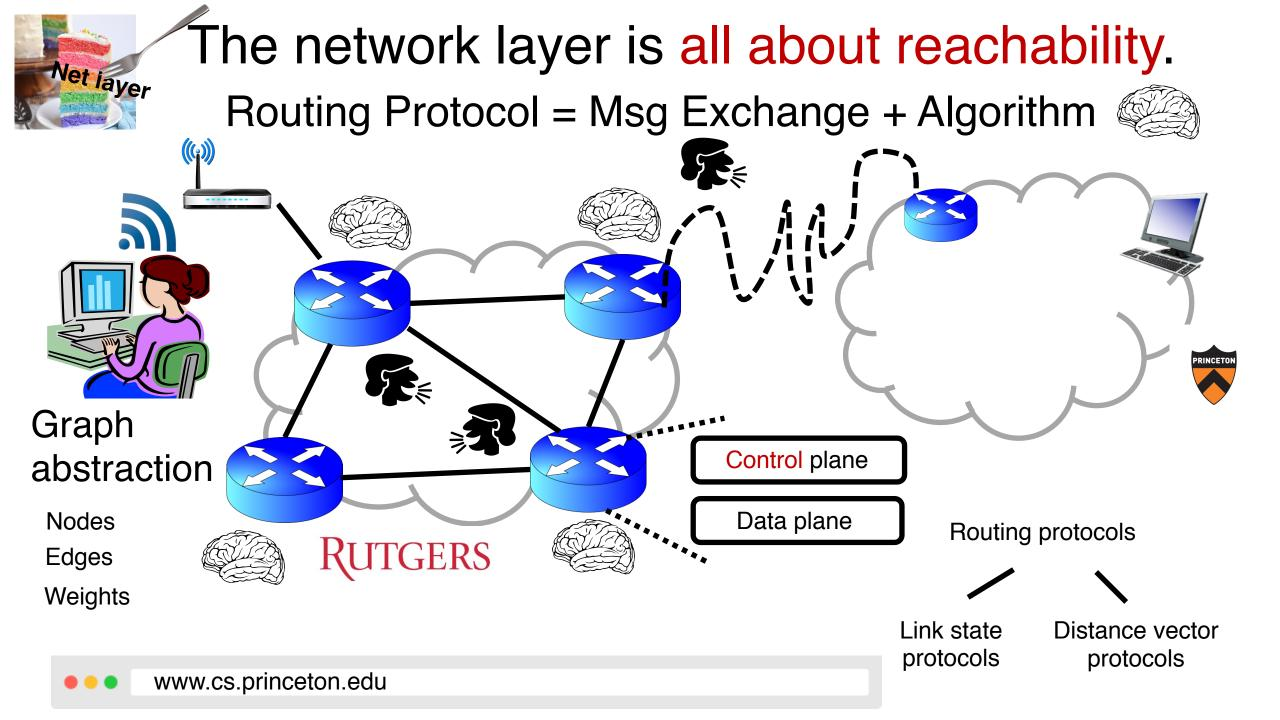
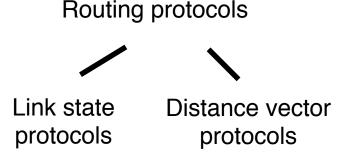
# Routing Protocols: Part 2

#### Lecture 24 http://www.cs.rutgers.edu/~sn624/352-S22

Srinivas Narayana





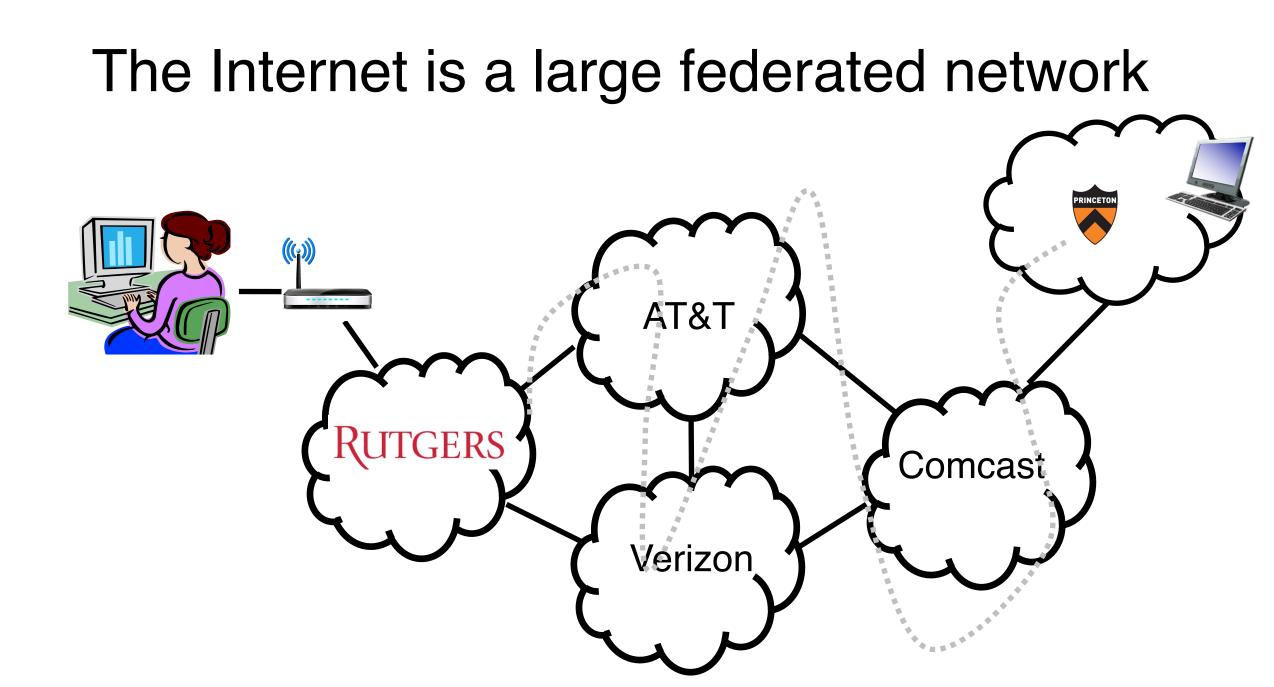


Every router is aware of the existence of every other router.

Messages reveal information on the full network (graph) structure.

Message exchange and forwarding tables scale with network size.

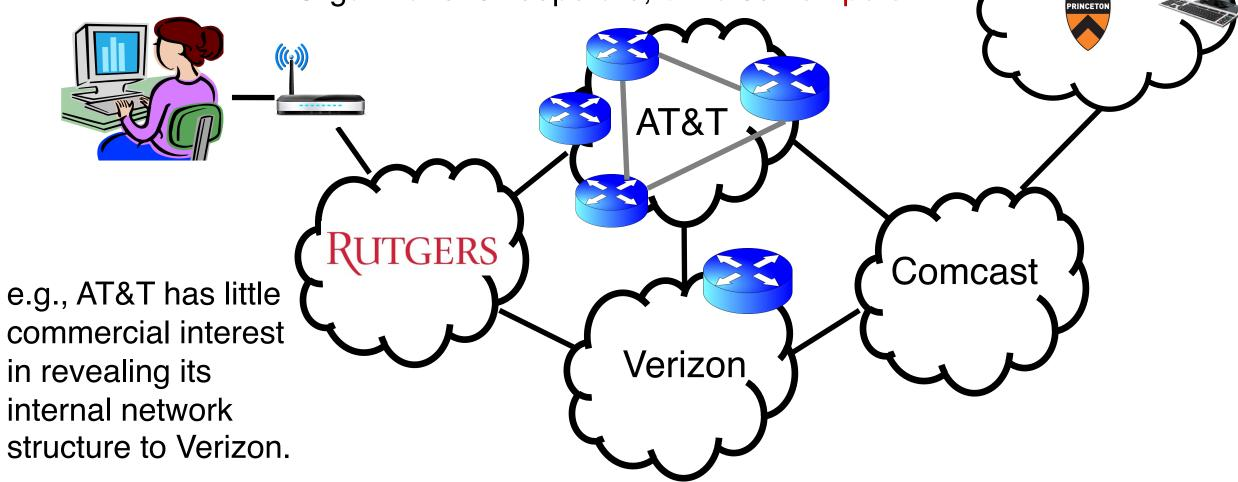
These assumptions do not hold on the Internet.



# The Internet is a large federated network

Several autonomously run organizations: No one "boss"

Organizations cooperate, but also compete



# The Internet is a large federated network

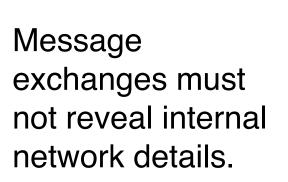
Several autonomously run organizations: No one "boss"

Organizations cooperate, but also compete

AT&T

Verizon

Comcast



Algorithm must work with "incomplete" information about its neighbors' internal topology.

RUTGERS

# The Internet is a large federated network

AT&T

Verizon

Comcast

Internet today: > 70,000 unique autonomous networks

Internet routers: > 800,000 forwarding table entries

Keep messages & tables as small as possible. Don't flood

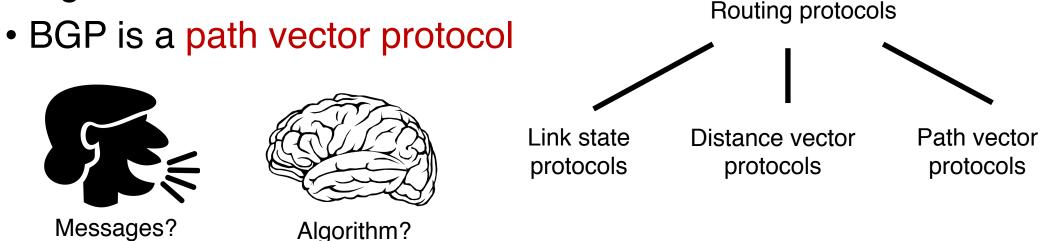
> Algorithm must be incremental: don't recompute the whole table on every message exchanged.

((p))

RUTGERS

# **Inter-domain Routing**

- Routing approaches so far (LS + DV) are applicable within one autonomous system (AS), e.g., Rutgers
  - Called intra-domain routing protocols
- The Internet uses Border Gateway Protocol (BGP)
- All AS'es speak BGP. It is the glue that holds the Internet together



# Q1. BGP Messages



"I can reach X"

Dst: 128.1.2.0/24

AS path: AS2, X

2a

Loop detection is easy (no "count to infinity")

"I am here."

AS path: X

2c

Dst: 128.1.2.0/24

Exchange paths: path vector

AS<sub>2</sub>

2b

2d

- Routing Announcements or Advertisements No link metrics, distances!
  - "I am here" or "I can reach here"
  - Occur over a TCP connection (BGP session) between routers
- Route announcement = destination + attributes

1b

1d

- Destination: IP prefix
- Route Attributes:
  - AS-level path
  - Next hop
  - Several others: origin, MED, community, etc.

1a

An AS promises to use advertised path to reach destination

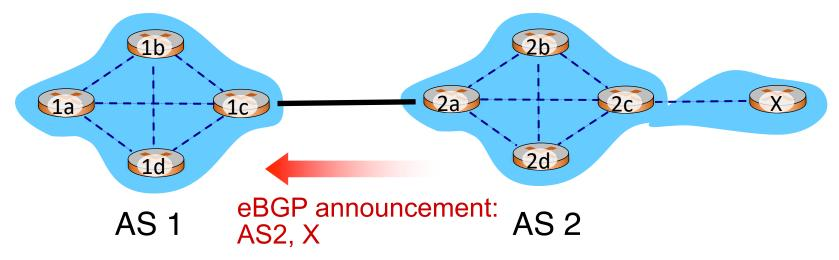
10

• Only route changes are advertised after BGP session established

# Q1. Next Hop



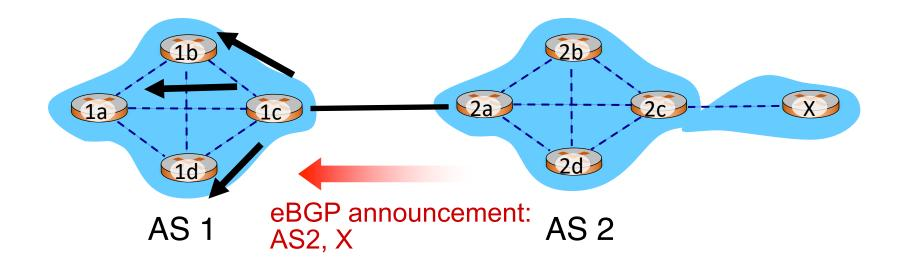
- Next hop conceptually denotes the first router interface that begins the AS-level path
  - The meaning of this attribute is context-dependent
- In an announcement arriving from a different AS (eBGP), next hop is the router in the next AS which sent the announcement
  - Example: Next Hop of the eBGP announcement reaching 1c is 2a



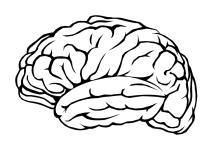
# Q1. Next Hop



- Suppose router 1c imports the path (more on this soon)
- Router 1c will propagate the announcement inside the AS using iBGP
- The next hop of this (iBGP) announcement is set to 1c
  - In particular, the next hop is an AS1 internal address



# Q2. The algorithm

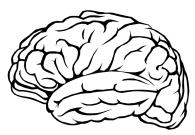


- A BGP router does *not* consider every routing advertisement it receives by default to make routing decisions!
  - An import policy determines whether a route is even considered a candidate
- Once imported, the router performs route selection
- A BGP router does *not* propagate its chosen path to a operator destination to all other AS'es by default!
  - An export policy determines whether a (chosen) path can be advertised to other AS'es and routers

# Policy considerations make BGP very different from intra-domain (LS / DV) protocols

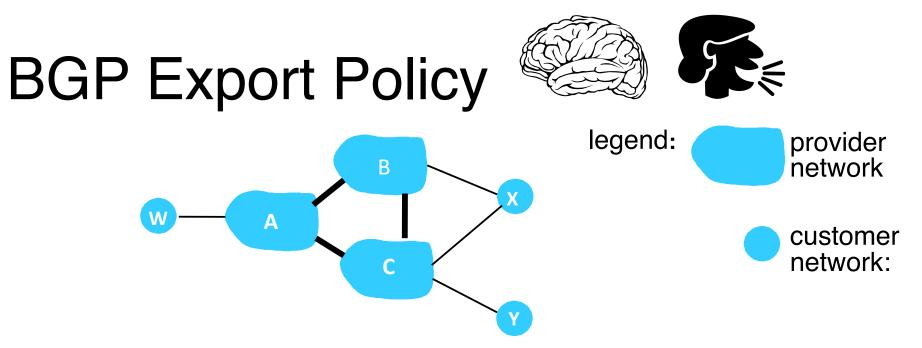
Programmed by network

# Policies in BGP




# Policy arises from business relationships

- Customer-provider relationships:
  - E.g., Rutgers is a customer of AT&T
- Peer-peer relationships:
  - E.g., Verizon is a peer of AT&T
- Business relationships depend on where connectivity occurs
  - "Where", also called a "point of presence" (PoP)
  - e.g., customers at one PoP but peers at another
  - Internet-eXchange Points (IXPs) are large PoPs where ISPs come together to connect with each other (often for free)



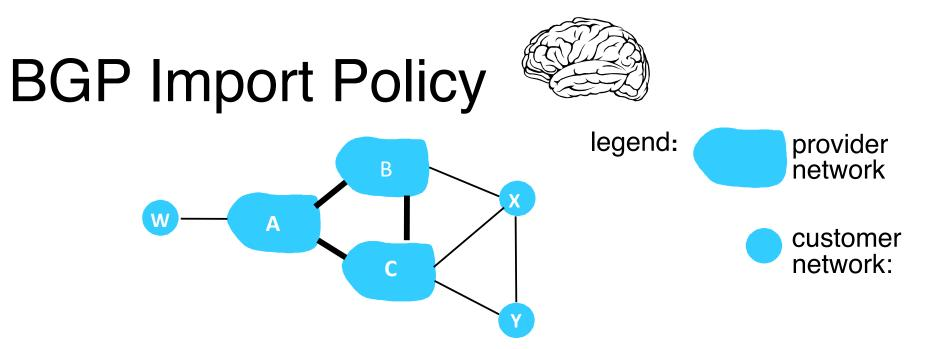
Suppose an ISP only wants to route traffic to/from its customer networks (does not want to carry transit traffic between other ISPs)

- A,B,C are provider networks
- X,W,Y are customers (of provider networks)
- X is dual-homed: attached to two networks
- policy to enforce: X does not want to route from B to C via X
  - So, X will not announce to B a route to C



Suppose an ISP only wants to route traffic to/from its customer networks (does not want to carry transit traffic between other ISPs)

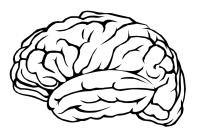
- A announces path Aw to B and to C
- B will not announce BAw to C:
  - B gets no "revenue" for routing CBAw, since none of C, A, w are B's customers
- C will route CAw (not using B) to get to w



Suppose an ISP wants to minimize costs by avoiding routing through its providers when possible.

- Suppose C announces path Cy to x
- Further, y announces a direct path ("y") to x
- Then x may choose not to import the path Cy to y since it has a peer path ("y") towards y

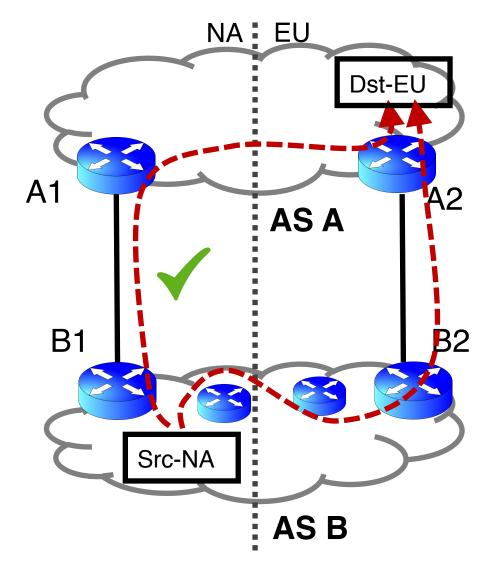
# Q2. BGP Route Selection



- When a router imports more than one route to a destination IP prefix, it selects route based on:
  - 1. local preference value attribute (import policy decision -- set by network admin)
  - 2. shortest AS-PATH
  - 3. closest NEXT-HOP router
  - 4. Several additional criteria: You can read up on the full, complex, list of criteria, e.g., at <a href="https://www.cisco.com/c/en/us/support/docs/ip/border-gateway-protocol-bgp/13753-25.html">https://www.cisco.com/c/en/us/support/docs/ip/border-gateway-protocol-bgp/13753-25.html</a>

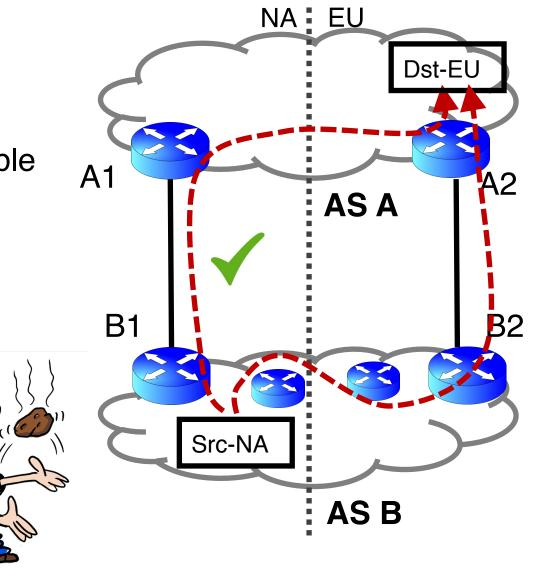
# Example of route selection

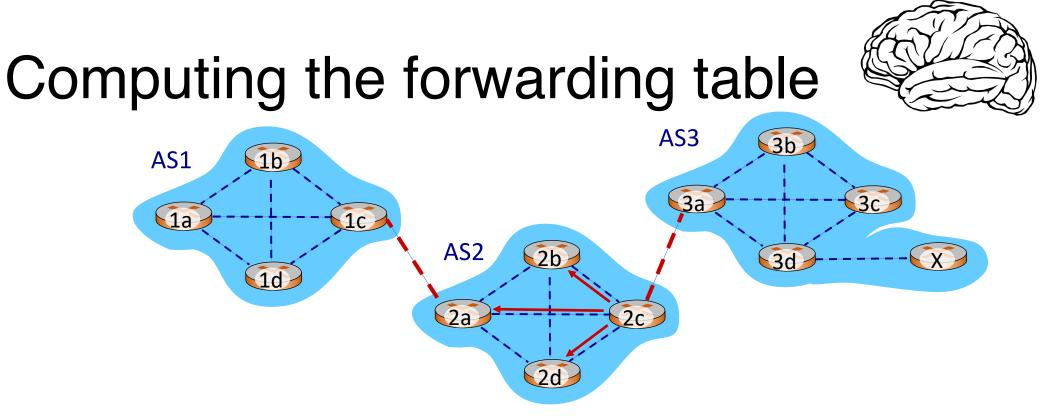
- Suppose AS A and B are connected to each other both in North America (NA) and in Europe (EU)
- A source in NA wants to reach a destination in EU
- There are two paths available
  - Assume same local preference
  - Same AS path length
- Closest next hop-router: choose path via B1 rather than B2



# Example of route selection

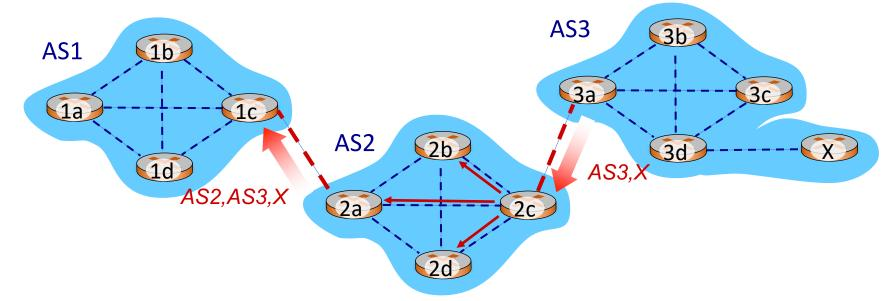
- Choosing closest next-hop results in early exit routing
  - Try to exit the local AS as early as possible
  - Also called hot potato routing
- Reduce resource use within local AS
  - potentially at the expense of another AS





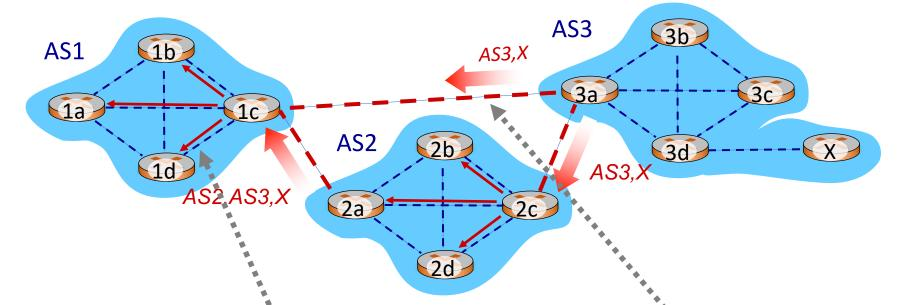
- Suppose a router in AS1 wants to forward a packet destined to external prefix X.
- How is the forwarding table entry for X at 1d computed?
- How is the forwarding table entry for X at 1c computed?

### eBGP and iBGP announcements



- AS2 router 2c receives path announcement AS3,X (via eBGP) from AS3 router 3a
- Based on AS2 import policy, AS2 router 2c imports and selects path AS3,X, propagates (via iBGP) to all AS2 routers
- Based on AS2 export policy, AS2 router 2a announces (via eBGP) path AS2, AS3, X to AS1 router 1c

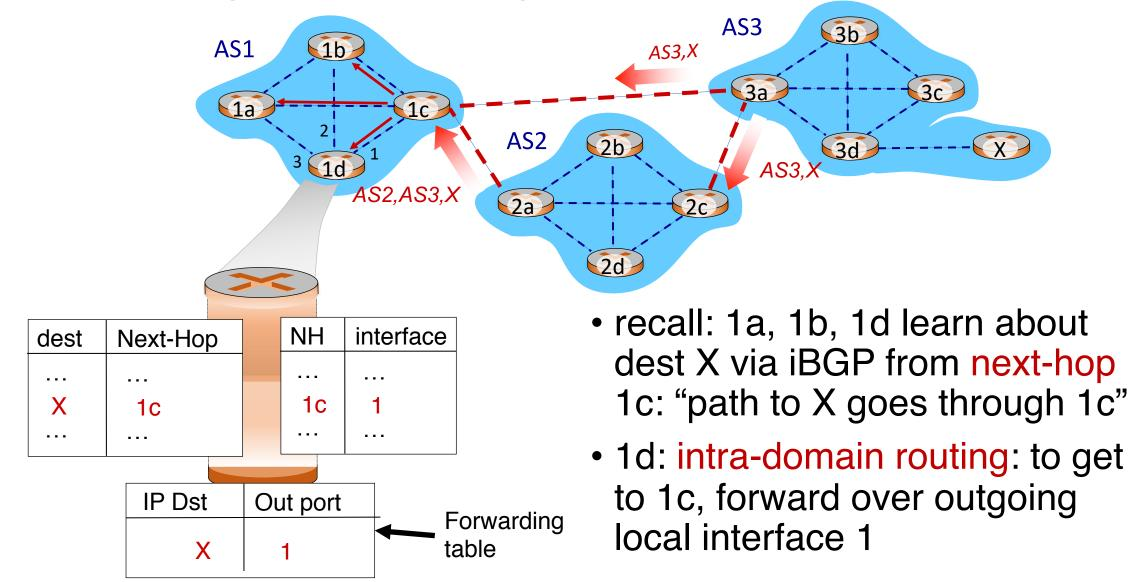
### eBGP and iBGP announcements



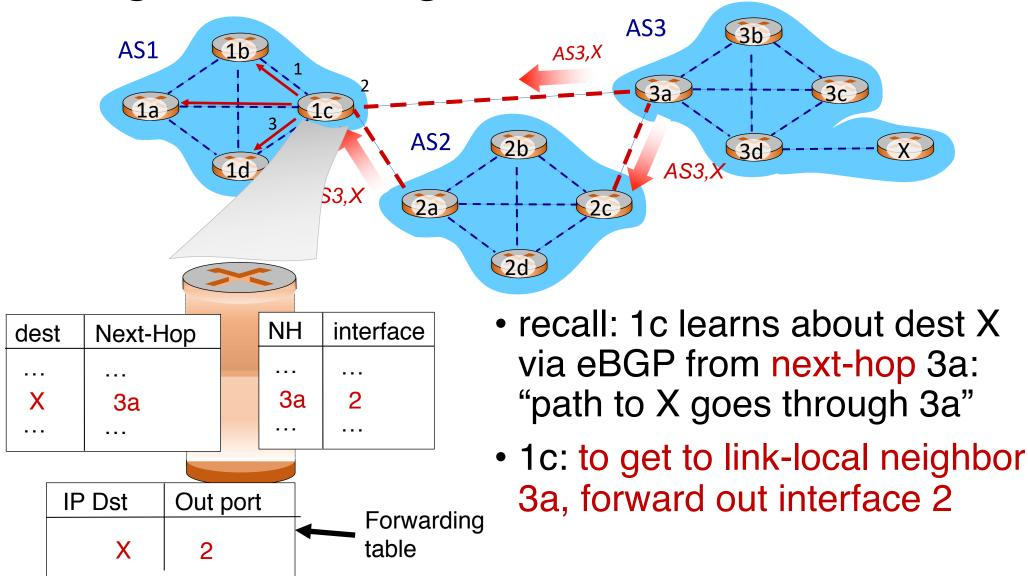
A given router may learn about multiple paths to destination:

- AS1 gateway router 1c learns path AS2, AS3, X from 2a (next hop 2a)
- AS1 gateway router 1c learns path AS3,X from 3a (next hop 3a)
- Through BGP route selection process, AS1 gateway router 1c chooses path AS3,X, and announces path within AS1 via iBGP (next hop 1c)

### Setting forwarding table entries



### Setting forwarding table entries



# Summary: Inter-domain routing

- Federation and scale introduce new requirements for routing on the Internet
- BGP is *the* protocol that handles Internet routing
- Path vector: exchange paths to a destination with attributes
- Policy-based import of routes, route selection, and export