CS 419: Computer Security Week 4: Hijacking & Confinement

Paul Krzyzanowski

© 2022 Paul Krzyzanowski. No part of this content, may be reproduced or reposted in whole or in part in any manner without the permission of the copyright owner.

ecture

Notes

Part 0

Integer Overflow

Integers

Size	Unsigned	Signed
8-bit (1 byte)	0255	-128 +127
16-bit (2 bytes)	065,535	-32,768 +32765
32-bit (4 bytes)	04,294,967,295	-2,147,483,648 2,147,483,647
64-bit (8 bytes)	0 18,446,744,073,709,551,617	-9,223,372,036,854,775,808 +9,223,372,036854,775,807

Arbitrary precision libraries sometimes available

- But performance penalty processors don't do arbitrary precision math
- The range may be large ... but is not infinite

Bigger than the biggest?

```
int main(int argc, char **argv)
                                               max unsigned short int
                   unsigned short n = 65535;
                   printf("n = d n", n);
                   n = n + 1;
                   printf("n+1 = %d n", n);
What gets printed?
               n = 65535
               n+1 = 0
```

Signed integer overflow

Bigger than the biggest?

```
int main(int argc, char **argv)
                                        ____ max short int
                   short n = 32767;
                   printf("n = d n", n);
                   n = n + 1;
                   printf("n+1 = %d n", n);
What gets printed?
               n = 32767
               n+1 = -32768
```

Smaller than the smallest?

```
int main(int argc, char **argv)
                                         ____ max short int
                   short n = -32768;
                   printf("n = %d\n", n);
                   n = n - 1;
                   printf("n-1 = %d n", n);
What gets printed?
               n = -32768
               n-1 = 32767
```

Bigger than the biggest?

What gets printed?

n = 2147483647n+1 = -2147483648 Casting from unsigned to signed

```
int main(int argc, char **argv)
                   unsigned short n = 65535;
                   short i = n;
                   printf("n = d \in n, n);
                   printf("i = %d\n", i);
What gets printed?
               n = 65535
               i = -1
```

So what?

You might not detect a buffer overflow

If working with money

- Negative account can become positive
- Positive account can become negative

```
If packet_get_int returns 1073741824, we allocate 0 bytes for response!
```

```
Version 3.3 of OpenSSH
```

```
nresp = packet_get_int();
if (nresp > 0) {
  response = xmalloc(nresp*sizeof(char*));
  for (i = 0; i < nresp; i++)
    response[i] = packet_get_string(NULL);
}
```

But we have 64-bit architectures!

Even 64-bit values can overflow

- If users can set a field to any value somewhere, overflows can occur
- Default int size in C on Linux, macOS = 32 bits

• More importantly, a lot of fields use smaller values

- IP header
 - time-to-live field = 8 bits, fragment offset = 16 bits, length = 16 bits
- TCP header
 - Sequence #, Ack # = 32 bits, Window size = 16 bits
- GPS week # = 10 bits
- And legacy data structures





Patch now! Microsoft releases fixes for the serious SMB bug CVE-2020-0796

March 12, 2020

• • •

The SMBv3 vulnerability fixed this month is a doozy: A potentially network-based attack that can bring down Windows servers and clients, or could allow an attacker to run code remotely simply by connecting to a Windows machine over the SMB network port of 445/tcp. The connection can happen in a variety of ways we describe below, some of which can be exploited without any user interaction.

...

Microsoft fixes 116 vulnerabilities with this month's patches, and considers 25 of them critical, and 89 important. All the critical vulnerabilities could be used by an attacker to execute remote code and perform local privilege elevation.

https://news.sophos.com/en-us/2020/03/12/patch-tuesday-for-march-2020-fixes-the-serious-smb-bug-cve-2020-0796/

2020 SMB Bug: CVE-2020-0796 (SMBGhost)

"The vulnerability involves an integer overflow and underflow in one of the kernel drivers. The attacker could craft a malicious packet to trigger the underflow and have an arbitrary read inside the kernel, or trigger the overflow and overwrite a pointer inside the kernel. The pointer is then used as destination to write data. Therefore, it is possible to get a write-what-where primitive in the kernel address space."

Bug in the compression mechanism of SMB in Windows 10

Attacker can control two fields

- OriginalCompressedSegmentSize and Offset
- Use a huge value for OriginalCompressedSegmentSize to cause overflow
 - This will cause the system to allocate fewer bytes than necessary
 - Decompress will cause an overflow

https://blog.zecops.com/research/exploiting-smbghost-cve-2020-0796-for-a-local-privilege-escalation-writeup-and-poc/

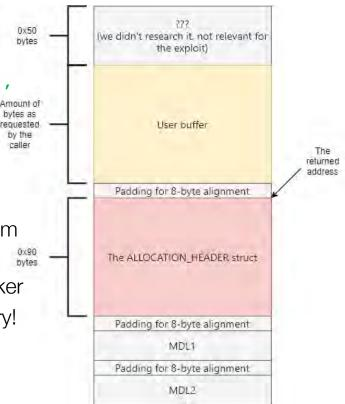
2020 SMB Bug: CVE-2020-0796 (SMBGhost)

Program does

memcpy(Alloc->UserBuffer, (PUCHAR)Header + sizeof(COMPRESSION_TRANSFORM_HEADER), Header->Offset);

Attack

- The decompression into a smaller buffer can overflow the User buffer
- The target of *memcpy* (Alloc->UserBuffer) is read from the allocation header, which can be overwritten
- The Header contents & offset can also be set by the attacker
- The attacker can write anything anywhere in kernel memory!



https://blog.zecops.com/research/exploiting-smbghost-cve-2020-0796-for-a-local-privilege-escalation-writeup-and-poc/

Microsoft Exchange year 2022 bug in FIP-FS breaks email delivery

Lawrence Abrams • January 1, 2022

Microsoft Exchange on-premise servers cannot deliver email starting on January 1st, 2022, due to a "Year 2022" bug in the FIP-FS anti-malware scanning engine.

Starting with Exchange Server 2013, Microsoft enabled the FIP-FS anti-spam and anti-malware scanning engine by default to protect users from malicious email.

Microsoft Exchange Y2K22 bug

According to numerous reports from Microsoft Exchange admins worldwide, a bug in the FIP-FS engine is blocking email delivery with on-premise servers starting at midnight on January 1st, 2022.



4:00 AM · Jan 1, 2022 · Twitter Web App

https://www.bleepingcomputer.com/news/microsoft/microsoft-exchange-year-2022-bug-in-fip-fs-breaks-email-delivery/

Is .gif a GIF file? Assumptions about file formats

iOS Messages app

- Any embedded file with a .gif extension will be decoded before the message is shown
 - Sent to the *IMTranscoderAgent* process that uses the ImagelO library
 - The ImagelO library ignores the file name and tries to guess the format to parse it
- Allows attackers to send files in over 20 formats, increasing the attack surface

• This was used in NSO's Pegasus malware on the iPhone

- Zero-click install via iMessages
- Sent a PDF file with a .gif file name
- Contents were compressed with JBIG2 compression

PDF – JBIG2 Compression – Integer Overflow

JBIG2 compression

- Extreme compression format for black & white images
- Breaks images into segments
- Contains table with pointers to similar bitmaps

This attack exploited an integer overflow bug

- With carefully crafted segments, the count of detected symbols could overflow
- This results in the allocated buffer being too small
- Bitmaps are then written into this buffer
- Enables attacker to control what gets written into arbitrary memory

PDF – JBIG2 Compression – Integer Overflow

32-bit symbol count

```
Guint numSyms; // (1)
numSyms = 0;
for (i = 0; i < nRefSeqs; ++i) {
                                                                     Symbol count can overflow
   if ((seg = findSegment(refSegs[i]))) {
      if (seq->getType() == jbig2SegSymbolDict) {
                                                                     with too many segments.
        numSyms += ((JBIG2SymbolDict *)seq)->getSize(); // (2)
                                                                     numSyms becomes a small #
      } else if (seg->getType() == jbig2SegCodeTable) {
        codeTables->append(seg);
   } else {
      . . .
// get the symbol bitmaps
  syms = (JBIG2Bitmap **)gmallocn(numSyms, sizeof(JBIG2Bitmap *)); // (3)
 kk = 0;
  for (i = 0; i < nRefSeqs; ++i) {
    if ((seg = findSegment(refSegs[i]))) {
                                                                 Allocated buffer becomes too small
      if (seg->getType() == jbig2SegSymbolDict) {
        symbolDict = (JBIG2SymbolDict *)seq;
        for (k = 0; k < symbolDict->getSize(); ++k) {
          syms[kk++] = symbolDict->getBitmap(k); // (4)
```

. . .

Part 1

Command injection attacks: Input Sanitization

Command injection attacks

Allows an attacker to inject commands into a program or query to:

- Execute commands
- Modify a database
- Change data on a website

versus code injection

 Inject arbitrary code – not limited by the capabilities of the language or command interpreter

SQL Injection

Bad Input: SQL Injection

Let's create an SQL query in our program

```
sprintf(buf,
    "SELECT * WHERE user='%s' AND query='%s';",
    uname, query);
```

- You're careful to limit your queries to a specific user
- But suppose *query* comes from user input and is:

foo' OR user='root

• The command we create is:

```
SELECT * WHERE user='paul' AND query='foo' OR user='root';
```

We didn't validate our input!

... and ended up creating a query that we did not intend to make!

And we should have used snprintf to avoid the chance of buffer overflow (but that's not the problem here)

Another example: password validation

Suppose we're validating a user's password:

```
sprintf(buf,
"SELECT * from logininfo WHERE username = '%s' AND password = '%s';",
uname, passwd);
```

But suppose the user entered this for a password:



The command we create is:

SELECT * from logininfo WHERE username = paul AND password = '' OR 1=1; -- ;

```
1=1 is always true!
We bypassed the password check!
```

Opportunities for destructive operations

OH, DEAR - DID HE HI, THIS IS WELL, WE'VE LOST THIS DID YOU REALLY YOUR SON'S SCHOOL. BREAK SOMETHING? NAME YOUR SON YEAR'S STUDENT RECORDS. WE'RE HAVING SOME I HOPE YOU'RE HAPPY. Robert'); DROP IN A WAY-COMPUTER TROUBLE. TABLE Students: -- ? AND I HOPE OH. YES. LITTLE YOU'VE LEARNED BOBBY TABLES. TO SAVITIZE YOUR WE CALL HIM. DATABASE INPUTS.

https://xkcd.com/327/

Most databases support a batched SQL statement: multiple statements separated by a semicolon

SELECT * FROM students WHERE name = 'Robert'; DROP TABLE Students; --

Not command injection ... but still a bug!

WIRED

How a 'NULL' License Plate Landed One Hacker in Ticket Hell

Security researcher Joseph Tartaro thought NULL would make a fun license plate. He's never been more wrong.

Brian Barrett • Security • 08.13.2019

Joseph Tartaro never meant to cause this much trouble. Especially for himself.

In late 2016, Tartaro decided to get a vanity license plate. A security researcher by trade, he ticked down possibilities that related to his work: SEGFAULT, maybe, or something to do with vulnerabilities.



That setup also has a brutal punch line—one that left Tartaro at one point facing \$12,049 of traffic fines wrongly sent his way.

https://www.wired.com/story/null-license-plate-landed-one-hacker-ticket-hell/

...

Why is this a problem?

- Type checking is difficult
- User data becomes part of the query string
- SQL injection attacks are common because many web services are front ends to database systems

Protection from SQL Injection

Input sanitization

- Validate, filter, and escape data before using it

Sanitization options

- 1. Disallow certain characters or strings
- 2. Allow only certain characters or strings
- 3. Escape special characters
 - Replace single quotes with two single quotes
 - Prepend backslashes for embedded potentially dangerous characters (newlines, returns, nuls)

Sanitization can be difficult and error-prone

Rules differ for different databases (MySQL, PostgreSQL, dashDB, SQL Server, ... And some let you redefine the terminator character

Ideally: Don't create commands with user-supplied substrings added into them

Use parameterized SQL queries or stored procedures

Keeps query consistent:

parameter data never becomes part of the query string

```
uname = getResourceString("username");
passwd = getResourceString("password");
query = "SELECT * FROM users WHERE username = @0 AND password = @1";
db.Execute(query, uname, passwd);
```

If you invoke any external program, know its parsing rules

Converting data to statements that get executed or are used to access some data (e.g., file names) is common in some interpreted languages

– Shell, Perl, PHP, Python, Web/HTTP, ...

This data should be sanitized!

Shell commands

system() and popen()

These library functions make it easy to execute programs

- system: execute a shell command
- popen: execute a shell command and get a file descriptor to send output to the command or read input from the command
- These both run sh -c command
- Vulnerabilities include
 - Buffer overflow or truncating a command due to buffer limits
 - Altering the search path if the full path is not specified
 - Using user input as part of the command

```
snprintf(cmd, "/usr/bin/mail -s alert %s", bsize, user);
f = popen(cmd, "w");
```

```
What if user = "paul;rm -fr /home/*"
sh -c "/usr/bin/mail -s alert paul; rm -fr /home/*"
```

Python: os.system() and os.popen()

os.system and os.popen were deprecated since Python 2.6, replaced by subprocess.call

```
import subprocess

def transcode_file():
    filename = raw_input('Enter file to transcode: ')
    command = 'ffmpeg -i "{source}" output_file.mpg'.format(source=filename)
    subprocess.call(command, shell=True)
```

What if the file is: myfile.mov"; rm -fr /; echo "

The command will be:

ffmpeg -i "myfile.mov"; rm -fr /; echo "" output_file.mpg

See https://www.kevinlondon.com/2015/07/26/dangerous-python-functions.html

Python code injection

Python is an interpreter

- Supports on-the-fly code compilation via compile()
- eval (expression): parse & evaluate a Python expression
- exec (object): parse & evaluate a set of Python statements or execute an object

```
def addnums(a, b):
    return eval("%s + %s" % (a, b))
```

```
result = addnums(request.json['a'], request.json['b'])
print("Answer = %d." % result)
```

https://docs.python.org/3/library/functions.html

https://medium.com/swlh/hacking-python-applications-5d4cd541b3f1

Python code injection

```
def addnums(a, b):
    return eval("%s + %s" % (a, b))
```

```
result = addnums(request.json['a'], request.json['b'])
print("Answer = %d." % result)
```

An input of {"a":"1", "b":"2"}

Will produce Answer = 3

But what if the input is

{"a":"__import__('os').system('bash -i >& /dev/tcp/10.0.0.1/8080 0>&1')#",
"b":"2"}

The program starts a shell with input/output on 10.0.0.1 port 8080

shlex.quote(s)

Return a shell-escaped version of the string s. The returned value is a string that can safely be used as one token in a shell command line, for cases where you cannot use a list.

```
>>> filename = 'somefile; rm -rf ~'
>>> command = 'ls -l {}'.format(filename)
>>> print(command)  # executed by a shell: boom!
ls -l somefile; rm -rf ~
```

```
>>> command = 'ls -l {}'.format(quote(filename))
>>> print(command)
ls -l 'somefile; rm -rf ~'
>>> remote_command = 'ssh home {}'.format(quote(command))
>>> print(remote_command)
ssh home 'ls -l '"'"'somefile; rm -rf ~'"'"''
```

https://docs.python.org/3.3/library/shlex.html#shlex.quote

Python string formatting

- Same problem as with printf in C
 - Attacker may access arbitrary data in the program by setting format string
- Python 3 enhanced the format string
 - Access attributes and items of objects
- If a user can control the format string, the user can access internal attributes of objects ... and global data

Python string formatting

```
CONFIG = \{
    "secret key": "VGhpcyBpcyA0MTkK"
}
class Message(object):
   def init (self, message):
       self.message = message
        self.priority = 1
                                                            Here's an innocent
def format msg(format string, msg):
   return format string.format(msg=msg)
                                                               format string
new msg = Message("This is a test message")
user input = 'The message is "{msg.message}", class="{msg. class . name }"'
print(user input.format(msg=new msg))
```

The message is "This is a test message", class="Message"

Python string formatting

```
CONFIG = {
    "secret_key": "VGhpcyBpcyA0MTkK"
}
class Message(object):
    def __init__(self, message):
        self.message = message
        self.priority = 1
def format msg(format string, msg):
```

return format_string.format(msg=msg)

```
new_msg = Message("This is a test message")
```

We can change the format string to be evil and read other data

user_input = '{msg.__init__._globals__[CONFIG][secret_key]}'

```
print(user_input.format(msg=new_msg))
```

The key is: VGhpcyBpcyA0MTkK

Application-specific input parsing: The Log4j bug

December 2021: Bug in Log4j is announced

Febr

FEDERAL TRADE COMMISSION PROTECTING AMERICA'S CONSUMERS			Contact Stay Connected Privacy Policy FTC en españo		
					ABOUT THE FTC
Home » News & Events	: » Blogs » Tech@FTC » FTC	warns companies to remed	iate Log4j securit	y vulnerability	
FTC warns companies to remediate Log4j security vulnerability				Subscribe	
					Subscribe to Tech@FTC Blog
By: This blog is a collat	poration between CTO and	DPIP staff and the AI Stra	itegy team I Jan	4, 2022 9:19AM	updates
		SH	ARE THIS PAG		Upcoming FTC Tech Events
TAGS: Accountability Data security Patches					Currently we have no upcoming
products and services.	ece of software used to rec Recently, a serious vulnera posing a severe risk to milli	bility in the popular Java I	ogging package	, Log4j (CVE-2021-	Tech events. Please check back soon.
applications. This vulnerability is being widely exploited by a growing set of attackers.					Additional Information
When vulnerabilities are discovered and exploited, it risks a loss or breach of personal information, financial loss, and other irreversible harms. The duty to take reasonable steps to mitigate known software vulnerabilities					Office of Technology Research & Investigation
14, 2022		CS 419 © 2	2022 Paul Krzyz	anowski	

Log4j: The problem

Java Naming and Directory Interface (JNDI)

- Looks up Java objects at runtime and loads them from a specified server
- Log4j
 - Popular Java logging library
 - Offers string expansion in log messages, including: \${jndi:lookup url}
 - This causes Log4j to look up a given URL and load it as a Java object
- No check was made whether an external server was contacted \${jndi:ldap://[attacker_domain]/file}

Log4j: The attack

- Attacker needs to create a string that will be logged
- The string will contain a JNDI lookup to the attacker's system
 - Victim's server will download & execute a Java class from the attacker's server

Example

- Object can contain code that opens a remote shell to the attacker's session
- This gives the attacker full control of the victim's web server

Log4j: Input sanitization challenges

- Admins first tried blocking requests to potentially dangerous strings, such as \${jndi
- Attackers bypassed by using text transformation features of Log4j
 e.g., \${lower:j} forces the j to be lowercase
- They also could use alternate protocols to LDAP, such as RMI
- Lots of variations of syntax were possible
 \${\${::-j}ndi:rmi://attacker_domain|/file}
 \${\${lower:jndi}:\${lower:rmi}://attacker_domain|/file}
 \${\${upper:\${upper:jndi}}:\${upper:rmi}://attacker_domain|/file}
 \${\${::-j}\${::-n}\${::-d}\${::-i}:{\${::-r}}\${::-m}\${::-i}//attacker_domain|/file}

Log4j: More request obfuscation!

- Domain can be obfuscated by using an IP address (in various formats)
- Pathname could contain base64-encoded text
- From Check Point:

Base64 decoded

powershell -c iex ((New-Object System.Net.WebClient) .DownloadString('https://textbin.net/raw/Ol8h4xuvxe'))

https://blog.checkpoint.com/2021/12/14/a-deep-dive-into-a-real-life-log4j-exploitation/

Part 2

Other system-related vulnerabilities

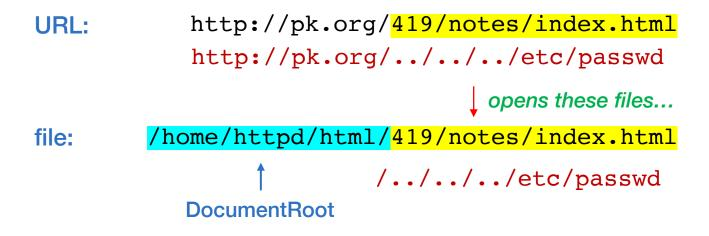
Pathname parsing

App-level access control: filenames

- If we allow users to supply filenames, we need to check them
- App admin may specify acceptable pathnames & directories
- Parsing is tricky
 - Particularly if wildcards are permitted (*, ?)
 - And if subdirectories are permitted

Parsing directories

- Suppose you want to restrict access outside a specified directory
 - Example, ensure a web server stays within /home/httpd/html
- Attackers might want to get other files
 - They'll put . . in the pathname \Rightarrow . . is a link to the parent directory



http://pk.org/../../etc/passwd

The ... does not have to be at the start of the name – could be anywhere http://pk.org/419/notes/.././416/../../../etc/passwd

But you can't just search for .. because an embedded .. is valid http://pk.org/419/notes/some..junk..goes..here/

Even ../ may be valid
 http://pk.org/416/notes/../../419/notes/index.html

Also, extra slashes are fine

http://pk.org/419///notes///some..junk..goes..here///

Basically, it's easy to make mistakes!

Application-Specific Syntax: Unicode

Here's what Microsoft IIS did

 Checked URLs to make sure the request did not use ../ to get outside the inetpub web folder

Prevents attempts such as

http://www.pk.org/scripts/../../winnt/system32/cmd.exe

- Then it passed the URL through a decode routine to decode extended Unicode characters
- Then it processed the web request

What went wrong?

Application-Specific Syntax: Unicode

What's the problem?

- / could be encoded as unicode %c0%af

UTF-8 multibyte character encoding

- If the first bit is a 0, we have a one-byte ASCII character
 - Range 0..127 $/ = 47 = 0 \times 2f = 0010 \quad 0111$
- If the first bit is 1, we have a multi-byte character
 - If the leading bits are 110, we have a 2-byte character
 - If the leading bits are 1110, we have a 3-byte character, and so on...
- 2-byte Unicode is in the form 110a bcde 10fg hijk
 - 11 bits for the character # (codepoint), range 0 .. 2047
 - C0 = 1100 0000, AF = 1010 1111 which represents 0x2f = 47
- Technically, two-byte characters should not resolve to numbers < 128
 - ... but programmers are sloppy ... and we want the code to be fast ... and generating an error is a pain!

Application-Specific Syntax: Unicode

- Parsing ignored %c0%af as / because it shouldn't have been used
- So intruders could use IIS to access ANY file in the system
- IIS ran under an IUSR account
 - Anonymous account used by IIS to access the system
 - IUSER is a member of Everyone and Users groups
 - Has access to execute most system files, including cmd.exe and command.com

A malicious user had the ability to execute any commands on the web server

- Delete files, create new network connections

Parsing escaped characters

Even after Microsoft fixed the Unicode bug, another problem came up

If you encoded the backslash (\) character ... (Microsoft uses backslashes for filenames & accepts either in URLs)

 \ldots and then encoded the encoded version of the $\,$ you could bypass the security check

- \ = %5**c**
 - % = %25
 - 5 = %35
 - c = %63

For example, we can also write:

- %%35c ⇒%5c ⇒ \
- %25%35%63 ⇒ %5c ⇒ \
- $\$255c \Rightarrow \$5c \Rightarrow \setminus$

Yuck!

http://help.sap.com/SAPHELP_NWPI71/helpdata/en/df/c36a376a3a43ceaaa879ab726f0ec8/content.htm

These are application problems

The OS uses whatever path the application gives it

- It traverses the directory tree and checks access rights as it goes along
 - "x" (search) permissions in directories
 - Read or write permissions for the file
- The application is trying to parse a pathname and map it onto a subtree
- Many other characters also have multiple representations
 - $\dot{a} = U+00C1 = U+0041, U+0301$

Comparison rules must be handled by applications and be application dependent

Environment variables

• PATH: search path for commands

- If untrusted directories are in the search path before trusted ones
 (/bin, /usr/bin), you might execute a command there.
 - Users sometimes place the current directory (.) at the start of their search path
 - What if the command is a booby-trap?
- If shell scripts use commands, they're vulnerable to the user's path settings
- Use absolute paths in commands or set PATH explicitly in a script

• ENV, BASH_ENV

- Set to a file name that some shells execute when a shell starts

Other environment variables

LD_LIBRARY_PATH

- Search path for shared libraries
- If you change this, you can replace parts of the C library by custom versions
 - Redefine system calls, *printf*, whatever...

LD_PRELOAD

- Forces a list of libraries to be loaded for a program, even if the program does not ask for them
- If we preload our libraries, they get used instead of standard ones

You won't get root access with this, but you can change the behavior of programs

- Change random numbers, key generation, time-related functions in games
- List files or network connections that a program uses
- Change files or network connections a program uses
- Modify features or behavior of a program

Function interposition

interpose

(ĭn'tər-pōz')

1. Verb (transitive)

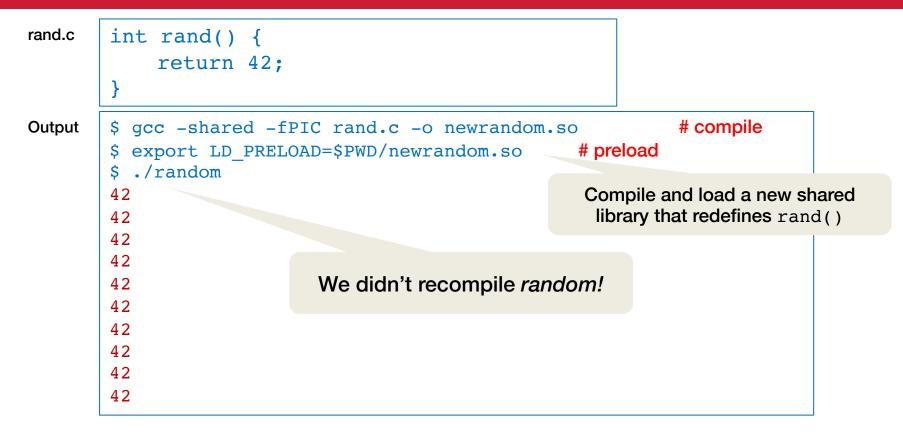
to put someone or something in a position between two other people or things *He swiftly interposed himself between his visitor and the door.*2. To say something that interrupts a conversation

- Change the way library functions work without recompiling programs
- Create wrappers for existing functions

Example of LD_PRELOAD

random.c	Output
<pre>#include <time.h></time.h></pre>	\$ gcc -o random random.c
<pre>#include <stdio.h></stdio.h></pre>	\$./random
<pre>#include <stdlib.h></stdlib.h></pre>	9
<pre>int main(int argc, char **argv) { int i; srand(time(NULL)); for (i=0; i < 10; i++) printf("%d\n", rand()%100); return 0; }</pre>	57 13 1 83 86 45 63 51 5

Let's create a replacement for rand()



File descriptor vulnerabilities

File Desciptors

On POSIX systems

- File descriptor 0 = standard input (*stdin*)
- File descriptor 1 = standard output (*stdout*)
- File descriptor 2 = standard error (*stderr*)

• open() returns the first available file descriptor

Vulnerability

- Suppose you close file descriptor 1
- Invoke a setuid root program that will open some sensitive file for output
- Anything the program prints to stdout (e.g., via printf) will write into that file, corrupting it

File Descriptors - example

```
files.c
      #include <sys/types.h>
                                                 Bash command to close a file descriptor
      #include <sys/stat.h>
                                                 We close the standard output
      #include <fcntl.h>
                                                 We just corrupted secretfile
      #include <unistd.h>
      #include <stdio.h>
      int
      main(int argc, char **argv)
        int fd = open("secretfile",
                                                 $./files
                    O WRONLY O CREAT, 0600);
                                                 fd = 3
        fprintf(stderr, "fd = %d\n", fd);
                                                 hello!
        printf("hello!\n");
                                                  \frac{1}{1000}  $ ./files >&-
        fflush(stdout); close(fd);
                                                 fd = 1
        return 0;
      }
```

Obscurity

Windows CreateProcess function

BOOL WINAPI CreateProcess(
_In_opt_	LPCTSTR	lpApplicationName,			
_Inout_opt_	LPTSTR	lpCommandLine,			
_In_opt_	LPSECURITY_ATTRIBUTES	lpProcessAttributes,			
_In_opt_	LPSECURITY_ATTRIBUTES	lpThreadAttributes,			
In	BOOL	bInheritHandles,			
In	DWORD	dwCreationFlags,			
_In_opt_	LPVOID	lpEnvironment,			
_In_opt_	LPCTSTR	lpCurrentDirectory,			
In	LPSTARTUPINFO	lpStartupInfo,			
Out	LPPROCESS_INFORMATION	<pre>lpProcessInformation);</pre>			

- 10 parameters that define window creation, security attributes, file inheritance, and others...
- It gives you a lot of control but do most programmers know what they're doing?

Access check attacks

Some commands may need to write to restricted directories or files but also access user's files

- Example: some versions of *lpr* (print spooler) read users' files and write them to the spool directory
- Let's run the program as setuid to root

But we will check file permissions first to make sure the user has read access

```
if (access(file, R_OK) == 0) {
   fd = open(file, O_RDONLY);
   ret = read(fd, buf, sizeof buf);
   ...
}
else {
   perror(file);
   return -1;
}
```

Problem: TOCTTOU

Race condition: TOCTTOU: Time of Check to Time of Use

- Window of time between access check & open
 - Attacker can create a link to a readable file
 - Run *lpr* in the background
 - Remove the link and replace it with a link to the protected file
 - The protected file will get printed

mktemp is also affected by this race condition

Create a temporary file to store received data

```
if (tmpnam_r(filename)) {
   FILE* tmp = fopen(filename, "wb+");
   while((recv(sock, recvbuf, DATA_SIZE, 0) > 0) && (amt != 0))
      amt = fwrite(recvbuf, 1, DATA_SIZE, tmp);
}
```

• API functions to create a temporary filename

- C library: tmpnam, tempnam, mktemp
- C++: _tempnam, _tempnam, _mktemp
- Windows API: GetTempFileName

They create a unique name when called

- But no guarantee that an attacker doesn't create the same name before the filename is used
- Name often isn't very random: high chance of attacker constructing it

mktemp is also affected by this race condition

If an attacker creates that file first:

- Access permissions may remain unchanged for the attacker
 - Attacker may access the file later and read its contents
- Legitimate code may append content, leaving attacker's content in place
 - Which may be read later as legitimate content
- Attacker may create the file as a link to an important file
 - The application may end up corrupting that file
- The attacker may be smart and call open with o_CREAT | O_EXCL
 - Or, in Windows: CreateFile with the **CREATE_NEW** attribute
 - Create a new file with exclusive access
 - But if the attacker creates a file with that name, the open will fail
 - Now we have *denial of service* attack

Defense against mktemp attacks

Use mkstemp

- It will attempt to create & open a unique file
- You supply a template

A name of your choosing with **XXXXXX** that will be replaced to make the name unique mkstemp("/tmp/secretfileXXXXX")

- File is opened with mode 0600: rw- --- ---
- If unable to create a file, it will fail and return -1
 - You should test for failure and be prepared to work around it.

The main problem with all of this: interaction

Assumptions about format of inputs

- Execution environment, command string, data formats
- Interactions
- To increase security, a program must minimize interactions with the outside
 - Users, files, sockets
- All interactions may be attack targets
- Must be controlled, inspected, monitored

Summary

• Better OSes, libraries, and strict access controls would help

- A secure OS & secure system libraries will make it *easier* to write security-sensitive programs
- Enforce principle of least privilege
- Validate all user inputs ... and try to avoid using user input in commands

Reduce chances of errors

- Eliminate unnecessary interactions (files, users, network, devices)
- Use per-process or per-user /tmp
- Avoid error-prone system calls and libraries
 - Or study the detailed behavior and past exploits
 - Minimize comprehension mistakes
- Specify the operating environment & all inputs
 - ... and validate or set them at runtime: PATH, LD_LIBRARY_PATH, user input, ...
 - · Don't make user input a part of executed commands

Part 3

Confinement

Compromised applications

Some services run as root

- What if an attacker compromises the app and gets root access?
 - Create a new account
 - Install new programs
 - "Patch" existing programs (e.g., add back doors)
 - Modify configuration files or services
 - Add new startup scripts (launch agents, cron jobs, etc.)
 - Change resource limits
 - Change file permissions (or ignore them!)
 - Change the IP address of the system
- Even without root, what if you run a malicious app?
 - It has access to all your files
 - Can install new programs in your search path
 - Communicate on your behalf

How about access control?

Limit damage via access control

- E.g., run servers as a low-privilege user
- Proper read/write/search controls on files ... or role-based policies

ACLs don't address applications

- Cannot set permissions for a process: "don't allow access to anything else"
- At the mercy of default (other) permissions
- We are responsible for changing protections of every file on the system that could be accessed by other
 - And hope users don't change that
 - Or use more complex mandatory access control mechanisms ... if available

Not high assurance

We can regulate access to some resources

POSIX setrlimit() system call

- Maximum CPU time that can be used
- Maximum data size
- Maximum files that can be created
- Maximum memory a process can lock
- Maximum # of open files
- Maximum # of processes for a user
- Maximum amount of physical memory used
- Maximum stack size

Confinement: prepare for the worst

- We realize that an application may be compromised
 - We want to run applications we may not completely trust
- Not always possible
- Limit an application to use a subset of the system's resources
- Make sure a misbehaving application cannot harm the rest of the system

Not just files

Other resources to protect

- CPU time
- Amount of memory used: physical & virtual
- Disk space

Network identity & access

- Each system has an IP address unique to the network
- Compromised application can exploit address-based access control
 - E.g., log in to remote machines that think you're trusted
- Intrusion detection systems can get confused

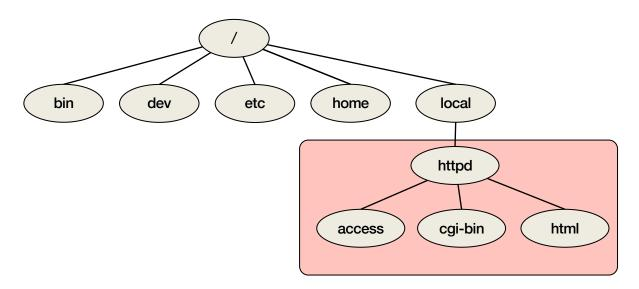
Application confinement goals

- Enforce security broad access restrictions
- High assurance know it works
- Simple setup minimize comprehension errors
- General purpose works with any (most) applications

We don't get all of this ...

chroot: the granddaddy of confinement

- Oldest confinement mechanism
- Make a subtree of the file system the root for a process
- Anything outside of that subtree doesn't exist

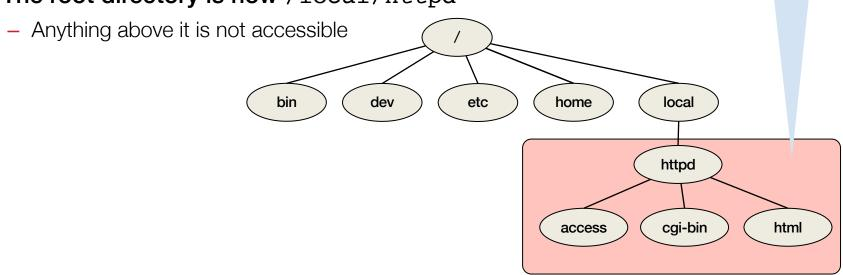


chroot: the granddaddy of confinement

• Only root can run *chroot*

chroot /local/httpdchange the rootsu httpuserchange to a non-root user

• The root directory is now /local/httpd



"chroot jail"

Jailkits

- If programs within the jail need any utilities, they won't be visible
 - They're outside the jail
 - Need to be copied
 - Ditto for shared libraries

Jailkit (https://olivier.sessink.nl/jailkit/)

- Set of utilities that build a chroot jail
- Automatically assembles a collection of directories, files, & libraries
- Place the **bare minimum** set of supporting commands & libraries
 - The fewer executables live in a jail, the less tools an attacker will have to use

jk_init	create a jail using a predefined configuration
jk_cp	copy files or devices into a jail
jk_chrootsh	places a user into a chroot jail upon login
jk_lsh	limited shell that allows the execution only of commands in its config file

https://olivier.sessink.nl/jailkit/

Problems?

Does not limit network access

Does not protect network identity

Applications are still vulnerable to root compromise

Normal users cannot run chroot because they can get admin privileges

- Create a jail directory
- Create a link to the su command
- Copy or link libraries & shell
- Create an /etc directory
- Create password file(s) with a known password for root
- Enter the jail
- Become root!

su will validate against the password file in the jail!

```
mkdir /tmp/jail
ln /bin/su /tmp/jail/su
```

```
mkdir /tmp/jail/etc
ed shadow
```

```
chroot /tmp/jail
```

su

. . .

Escaping a chroot jail

If you can become root in a jail, you have access to <u>all</u> system calls

You can create devices within your jail

- On Linux/Unix/BSD, all non-network devices have filenames
- Even memory has a filename (/dev/mem)

Create a memory device (*mknod* system call)

- Change kernel data structures to remove your jail

Create a disk device to access the raw disk

- Mount it within your jail and you have access to the whole file system
- Get what you want, change the admin password, ...
- Send signals to kill other processes (doesn't escape the jail but causes harm to others)
- Reboot the system

chroot summary

- Good confinement
- Imperfect solution
- Useless against root
- Setting up a working environment takes some work (or use jailkit)

FreeBSD Jails

- Enhancement to chroot
- Run via

jail jail_path hostname ip_addr command

- Main ideas:
 - Confine an application, just like chroot
 - Restrict what operations a process within a jail can perform, even if root

https://www.freebsd.org/doc/en/books/arch-handbook/jail.html

FreeBSD Jails: Differences from chroot

Network restrictions

- Jail has its own IP address
- Can only bind to sockets with a specified IP address and authorized ports

Processes can only communicate with processes inside the jail

- No visibility into unjailed processes
- Hierarchical: create jails within jails
- Root power is limited
 - Cannot load kernel modules
 - Ability to disallow certain system calls
 - Raw sockets
 - Device creation
 - Modifying network configuration
 - Mounting/unmounting file systems
 - set_hostname

https://www.freebsd.org/doc/en/books/arch-handbook/jail.html

Problems

Coarse policies

- All or nothing access to parts of the file system
- Does not work for apps like a web browser
 - Needs access to files outside the jail (e.g., saving files, uploading attachments)

Does not prevent malicious apps from

- Accessing the network & other machines
- Trying to crash the host OS
- BSD Jails is a BSD-only solution
- Pretty good for running things like DNS servers and web servers
- Not all that useful for user applications

Linux Namespaces

- chroot only changed the root of the filesystem namespace
- Linux provides control over the following namespaces:

IPC	System V IPC, POSIX message queues	Objects created in an IPC namespace are visible to all other processes only in that namespace
Network	Network devices, stacks, ports	Isolates IP protocol stacks, IP routing tables, firewalls, socket port #s
Mount	Mount points	Mount points can be different in different processes
PID	Process IDs	Different PID namespaces can have the same PID – child cannot see parent processes or other namespaces
User	User & group IDs	Per-namespace user/group IDs. You can be root in a namespace with restricted privileges
UTS	Hostname and NIS domain name	sethostname and setdomainname affect only the namespace

See namespaces(7)

Linux Namespaces

Unlike chroot, unprivileged users can create namespaces

unshare() – system call that dissociates parts of the process execution context

- Examples
 - Unshare IPC namespace, so it's separate from other processes
 - Unshare PID namespace, so the thread gets its own PID namespace for its children

clone() - system call to create a child process

- Like fork() but allows you to control what is shared with the parent
 - Open files, root of the file system, current working directory, IPC namespace, network namespace, memory, etc.

setns() – system call to associate a thread with a namespace

- A thread can associate itself with an existing namespace in /proc/[pid]/ns

Linux Capabilities

How do we restrict privileged operations in a namespace?

- UNIX systems distinguished *privileged* vs. *unprivileged* processes
 - Privileged = UID 0 = root \Rightarrow kernel bypasses all permission checks
- If we can provide limited elevation of privileges to a process:
 - A process can be granted limited privileges
 - E.g., no ability to set UID to root, no ability to mount filesystems

N.B.: These capabilities have nothing to do with capability lists

Assign subsets of privileges to programs

 Linux divides privileges into 38 distinct controls, including: CAP_CHOWN: make arbitrary changes to file owner and group IDs CAP_DAC_OVERRIDE: bypass read/write/execute checks
 CAP_KILL: bypass permission checks for sending signals
 CAP_NET_ADMIN: network management operations
 CAP_NET_RAW: allow RAW sockets
 CAP_SETUID: arbitrary manipulation of process UIDs
 CAP_SYS_CHROOT: enable chroot

These are per-thread attributes

- Can be set via the *prctl* system call

Linux Control Groups (cgroups)

Limit the amount of resources a process tree can use

• CPU, memory, block device I/O, network

- E.g., a process tree can use at most 25% of the CPU
- Limit # of processes within a group
- Interface = cgroups file system: /sys/fs/cgroup

Namespaces + cgroups + capabilities = lightweight process virtualization

Process gets the *illusion* that it is running on its own Linux system, isolated from other processes

Vulnerabilities

Bugs have been found

- User namespace: unprivileged user was able to get full privileges

But comprehension is a bigger problem

- Namespaces do not prohibit a process from making privileged system calls
 - They control resources that those calls can manage
 - The system will see only the resources that belong to that namespace
- Capabilities grant non-root users increased access to privileged operations
 - Design concept: instead of dropping privileges from root, provide limited elevation to non-root users
- A real root process with its admin capability removed can restore it
 - If it creates a user namespace, the capability is restored to the root user in that namespace although limited in function

Summary

- chroot
- FreeBSD Jails
- Linux namespaces, capabilities, and control groups
 - Control groups
 - Allow processes to be grouped together control resources for the group
 - Capabilities
 - Limit what privileged operations a process & its children can perform
 - Namespaces
 - Restrict what a process can see & who it can interact with: PIDs, User IDs, mount points, IPC, network

Part 4

More Confinement: Containers

Motivation for containers

- Installing software packages can be a pain
 - Dependencies
- Running multiple packages on one system can be a pain
 - Updating a package can update a library or utility another uses
 - Causing something else to break
 - No isolation among packages
 - · Something goes awry in one service impacts another
- Migrating services to another system is a pain
 - Re-deploy & reconfigure

How did we address these problems?

Sysadmin effort

- Service downtime, frustration, redeployment

• Run every service on a separate system

- Mail server, database, web server, app server, ...
- Expensive! ... and overkill

Deploy virtual machines

- Kind of like running services on separate systems
- Each service gets its own instance of the OS and all supporting software
- Heavyweight approach
 - Time share between operating systems

What are containers?

Containers: created to package & distribute software

- Focus on services, not end-user apps
- Software systems usually require a bunch of stuff:
 - Libraries, multiple applications, configuration tools, ...
- Container = image containing the application environment
 - Can be installed and run on any system

Key insight: Encapsulate software, configuration, & dependencies into one package

A container feels like a virtual machine

• It gives you the illusion of separate

- Set of apps
- Process space
- Network interface
- Network configuration
- Libraries, ...
- But limited root powers
- And ...
 - All containers on a system share the same OS & kernel modules

How are containers built?

Control groups

- Meters & limits on resource use
 - Memory, disk (I/O bandwidth), CPU (set %), network (traffic priority)

Namespaces

- Isolates what processes can see & access
- Process IDs, host name, mounted file systems, users, IPC
- Network interface, routing tables, sockets

Capabilities

- Restrict privileges on a per-process basis

Copy on write file system

- Instantly create new containers without copying the entire package
- Storage system tracks changes

AppArmor

- Pathname-based mandatory access controls
- Confines programs to a set of listed files & capabilities

Docker

First super-popular container

- LXC (Linux Containers) were the first

Designed to provide Platform-as-a-Service capabilities

- Combined Linux cgroups & namespaces into a single easy-to-use package
- Enabled applications to be deployed consistently anywhere as one package

Docker Image

- Package containing applications & supporting libraries & files
- Can be deployed on many environments

Make deployment easy

- Git-like commands: docker push, docker commit, ...
- Make it easy to reuse image and track changes
- Download updates instead of entire images

Keep Docker images immutable (read-only)

- Run containers by creating a writable layer to temporarily store runtime changes

Later Docker additions

- Docker Hub: cloud-based repository for docker images
- Docker Swarm: deploy multiple containers as one abstraction

Not Just Linux

Microsoft introduced Containers in Windows Server 2016 with support for Docker

- Windows Server Containers
 - Assumes trusted applications
 - Misconfiguration or design flaws may permit an app to escape its container

Hyper-V Containers

- Each has its own copy of the Windows kernel & dedicated memory
- Same level of isolation as in virtual machines
- Essentially a VM that can be coordinated via Docker
- Less efficient in startup time & more resource intensive
- Designed for hostile applications to run on the same host

Container Orchestration

- We wanted to manage containers across systems
- Multiple efforts
 - Marathon/Apache Mesos (2014), Kubernetes (2015), Nomad, Docker Swarm, ...
- Google designed Kubernetes for container orchestration
 - Google invented Linux control groups
 - Standard deployment interface
 - Scale rapidly (e.g., Pokemon Go)
 - Open source

What is container orchestration?

Kubernetes orchestration

- Handle multiple containers and start each one at the right time
- Handle storage
- Deal with hardware and container failure
 - Automatic restart & migration
- Add or remove containers in response to demand
- Integrates with the Docker engine, which runs the actual container

Why were containers created?

Primary goal was software distribution, not security

- Makes moving & running a collection of software simple
 - E.g., Docker Container Format
- Everything at Google is deployed & runs in a container
 - Over 2 billion containers started per week (2014)
 - Imctfy ("Let Me Contain That For You")
 - Google's old container tool similar to Docker and LXC (Linux Containers)
 - Then Kubernetes to manage multiple containers & their storage

But containers have security benefits

- Containers use namespaces, control groups, & capabilities
 - Restricted capabilities by default
 - Isolation among containers
- Containers are usually minimal and application-specific
 - Just a few processes
 - Minimal software & libraries
 - Fewer things to attack
- They separate policy from enforcement
- Execution environments are reproducible
 - Easy to inspect how a container is defined
 - Can be tested in multiple environments
- Watchdog-based re-starting: helps with availability
- Containers help with comprehension errors
 - Decent default security without learning much
 - Also ability to enable other security modules

Security Concerns

Kernel exploits

- All containers share the same kernel

Privileges & escaping the container

- Privileged containers map uid 0 to the host's uid 0

Prevention of escape is based on MAC (apparmor), capabilities & namespace configuration

 Unprivileged containers map uid 0 to an unprivileged user outside the container No possibility of root escalation

• Users in multiple containers may share the same real ID

- If users map to the same parent ID, they share all the limits of that ID
- A user in one container can perform a DoS attack on another user

Security Concerns

Denial of service attacks

- Untrusted users may launch attacks within containers
- If one container can monopolize a resource, others suffer

Network spoofing

- A container can transmit raw ethernet packets and spoof any service

Origin integrity

- Where is the container from and has it been tampered?

Part 5

More Confinement: Virtual Machines

Virtual CPUs (sort of)

What time-sharing operating systems give us

- Each process feels like it has its own CPU & memory
 - But cannot execute privileged CPU instructions
 (e.g., modify the MMU or the interval timer, halt the processor, access I/O)
- Illusion created by OS preemption, scheduler, and MMU
- User software has to "ask the OS" to do system-related functions

Containers, BSD Jails, namespaces give us operating system-level virtualization

Process Virtual Machines

CPU interpreter running as a process

Pseudo-machine with interpreted instructions

- 1966: O-code for BCPL
- 1973: P-code for Pascal
- 1995: Java Virtual Machine (JIT compilation added)
- 2002: Microsoft .NET CLR (pre-compilation)
- 2003: QEMU (dynamic binary translation)
- 2008: Dalvik VM for Android
- 2014: Android Runtime (ART) ahead of time compilation

Advantage: run anywhere, sandboxing capability

- No ability to even pretend to access the system hardware
 - Just function calls to access system functions
 - Or "generic" hardware

Machine Virtualization

- Normally all hardware and I/O managed by one operating system
- Machine virtualization
 - Abstract (virtualize) control of hardware and I/O from the OS
 - Partition a physical computer to act like several computers
 - Manipulate memory mappings
 - Set system timers
 - Access devices
 - Migrate an entire OS & its applications from one computer to another
- 1972: IBM System 370
 - Allow kernel developers to share a computer



Why are VMs popular?

- Wasteful to dedicate a computer to each service
 - Mail, print server, web server, file server, database
- If these services run on a separate computer
 - Configure the OS just for that service
 - Attacks and privilege escalation won't hurt other services

Hypervisor

Hypervisor: Program in charge of virtualization

- Aka Virtual Machine Monitor
- Provides the illusion that the OS has full access to the hardware
- Arbitrates access to physical resources
- Presents a set of virtual device interfaces to each host

Machine Virtualization

An OS is just a bunch of code!

Privileged vs. unprivileged instructions

- If regular applications execute privileged instructions, they trap
- Operating systems are allowed to execute privileged instructions

With machine virtualization

- We deprivilege the operating system
- The VMM runs at a higher privilege level than the OS

The VMM catches the trap

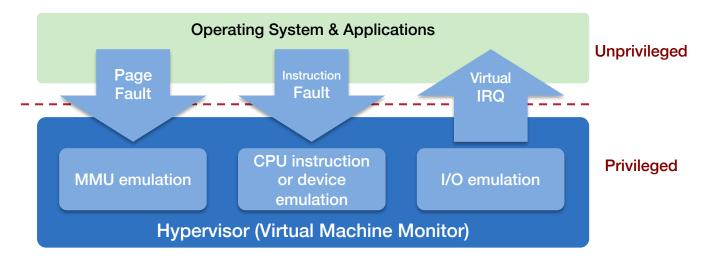
 If it turns out that the attempt to execute the privileged instruction occurred in the kernel code, the hypervisor (VMM) emulates the instruction

- Trap & Emulate

Hypervisor

Application or Guest OS runs until:

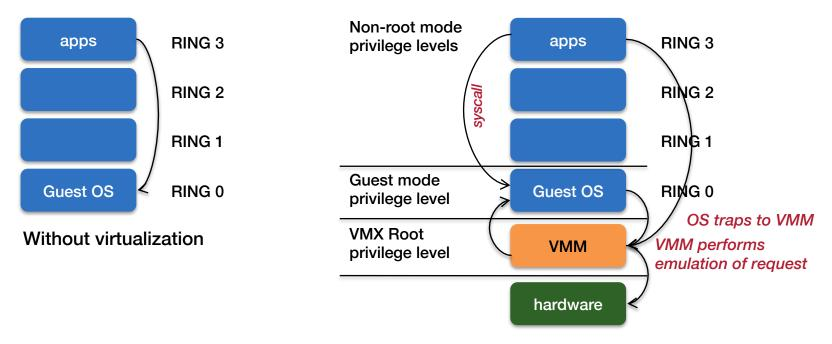
- Privileged instruction traps
- System interrupts
- Exceptions (page faults)
- Explicit call: VMCALL (Intel) or VMMCALL (AMD)



Hardware support for virtualization

Root mode (Intel example)

- Layer of execution more privileged than the kernel



Architectural Support

- Intel Virtual Technology, AMD-V
- ARM Virtualization Extensions
 - New mode (HYP) and new privilege level (non-secure privilege level 2)

Guest mode execution: can run privileged instructions directly

- E.g., a system call does not need to go to the VM
- <u>Certain privileged instructions</u> are intercepted as VM exits to the VMM
- Exceptions, faults, and external interrupts are intercepted as VM exits
- Virtualized exceptions/faults are injected as VM entries

CPU Architectural Support

Setup

- Turn VM support on/off (usually in BIOS)
- Configure what controls VM exits
- Processor state
 - Saved & restored in guest & host areas

• VM Entry: go from hypervisor to VM

- Load state from guest area

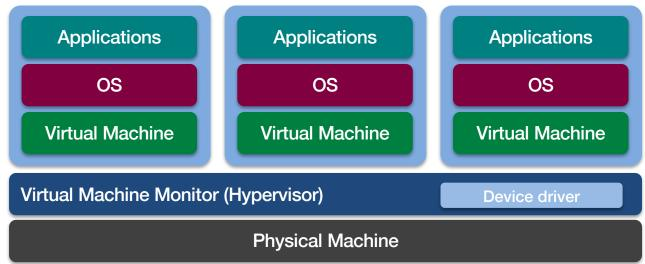
• VM Exit

- VM-exit information contains cause of exit
- Processor state saved in guest area
- Processor state loaded from host area

- 1. Native VM (hypervisor model)
- 2. Hosted VM

Native VM (or Type 1 or Bare Metal)

- No primary OS
- Hypervisor is in charge of access to the devices and scheduling
- OS runs in "kernel mode" but does not run with full privileges

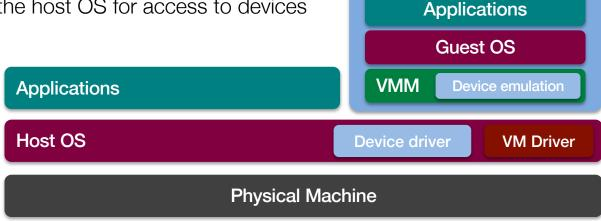


Hosted Virtual Machine

Hosted VM

- VMM runs without special privileges
- Primary OS responsible for access to the raw machine
 - · Lets you use all the drivers available for that primary OS
- Guest operating systems run under a VMM
- VMM invoked by host OS
 - Serves as a proxy to the host OS for access to devices





Security Benefits

- Virtual machines provide isolation of operating systems
- Attacks & malware can target the guest OS & apps
- Malware cannot escape from the infected guest OS
 - If a guest OS is compromised or fails
 - the host and other OSes are unaffected
 - The ability of other OSes to access resources is unaffected
 - The performance of other OSes is unaffected
 - Cannot infect the host OS
 - Cannot infect the VMM
 - Cannot infect other VMs on the same computer

Security Benefits

Recovery from snapshots

- Easy to revert to a previous version of the system

Easy to replicate virtual machines

- Treat the system as a virtual "appliance"
- If it gets infected with malware, just start another appliance

Operate as a test environment

- Great for testing suspicious software
- See what files have been modified
- Compare before/after states
- Restore to pre-installed state

Risks

Same as with introducing other new computers

- Poorly configured access policies
- Untrusted or unpatched software
- "Default" system installations (e.g., full Linux distributions)
- An attacker may enable virtualization
 ... and install a new virtual machine in a computing environment
 - It acts like a real computer
 - Private file system
 - Undetected by other VMs
 - Admins might not notice one more system on the network

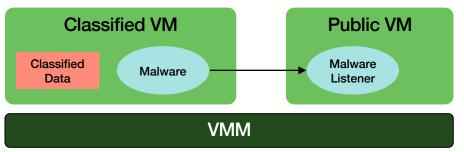
Risks: Covert Channels

Covert channel

 Secret communication channel between components that are not allowed to communicate

Side channel attack

 Communication using some aspect of a system's behavior



1. Malware can perform CPU-intensive task at specific times

2. Listener can do CPU-intensive tasks and measure completion times

This allows malware to send a bit pattern:

malware working = 1 = slowdown on listener

Depends on scheduler but there are other mechanisms too... like memory access

The End